

# Multiple Lists | Backside Printing Distributed Mode | Debugging | Deployment





### After this instruction, you will be able to:

- Create a report with multiple lists
- Display Terms & Conditions on the backside of each report page
- Run JRE and GRE on different servers (Distributed Mode)
- Debug report design and execution
- Identify the files needed to deploy your GRW applications and reports with relevant environment variables



Multiple Lists | Backside Printing
Distributed Mode | Debugging | Deployment

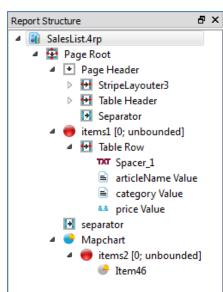


## **Multiple Lists**

- Send separate lists of data in the Java source code
  - List of A's followed by list of B's
- In this example: sending twice the same list to create a report with a list followed by a summary chart

```
43 //Defining twice the same list
       public Vector<SalesItem> items1=new Vector<SalesItem>();
       public Vector<SalesItem> items2=new Vector<SalesItem>();
46
47⊜
       public Sales(String shopName, int zipCode, Date day)
48
49
           this.shopName=shopName;
           this.zipCode=zipCode;
           this.dav=dav:
           items1.add(new SalesItem("Tablelamp", SalesItem.Category.Furniture, 23.00, null));
           items1.add(new SalesItem("Tablelamp", SalesItem.Category.Furniture, 267.00, items1.lastElement()));
           items1.add(new SalesItem("Officechair", SalesItem.Category.Furniture, 155.00, items1.lastElement()));
           items1.add(new SalesItem("Grandfather clock", SalesItem.Category.Furniture, 329.00, items1.lastElement()));
           items1.add(new SalesItem("Scissors",SalesItem.Category.Supplies,19.00, items1.lastElement()));
           items1.add(new SalesItem("Measuring tape",SalesItem.Category.Supplies,23.00, items1.lastElement()));
           items1.add(new SalesItem("Sunglasses", SalesItem.Category.Travelling,15.95, items1.lastElement()));
           items1.add(new SalesItem("Penknife", SalesItem.Category.Travelling, 6.25, items1.lastElement()));
           items1.add(new SalesItem("Ornateangel", SalesItem.Category.Art,1.95, items1.lastElement()));
           //Adding the same items to items2 as in items1
           items2.addAll(items1);
```

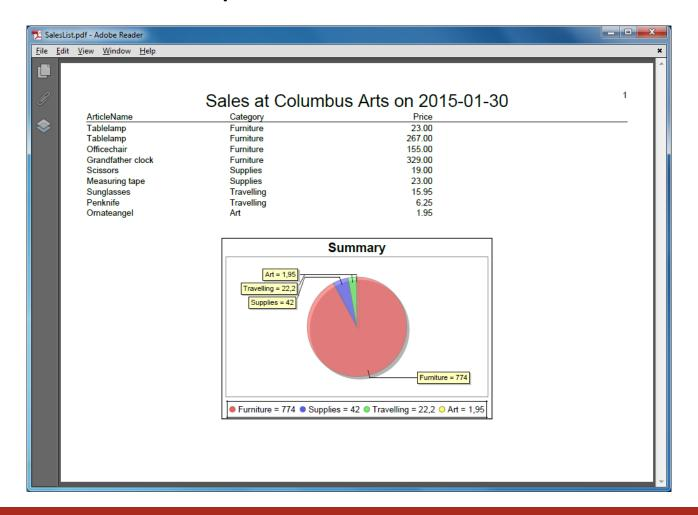






## **Multiple Lists**

Result in PDF output format





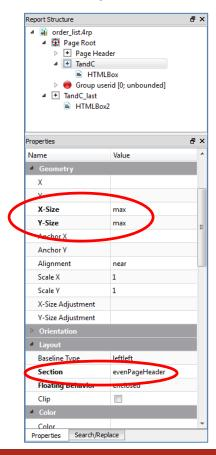
Multiple Lists | Backside Printing

Distributed Mode | Debugging | Deployment



## **Backside Printing**

- Print something on the back side of each report page (i.e. Terms & Conditions)
- Procedure
  - Use even page header
  - Set size to max
  - Add additional backside page at the end of the report





Multiple Lists | Backside Printing

Distributed Mode | Debugging | Deployment



#### **Distributed Mode**

- GRE started as a daemon on Server
  - GREDIR/bin/greportwriter –I <port>
- Java application connects to the daemon
  - Use specific class 'RemoteConnection'
  - Specify the host and the port to connect on
    - remoteConnection.setHost();
    - remoteConnection.setPort();
- Advantage
  - Faster processing for short documents
  - Improved scalability



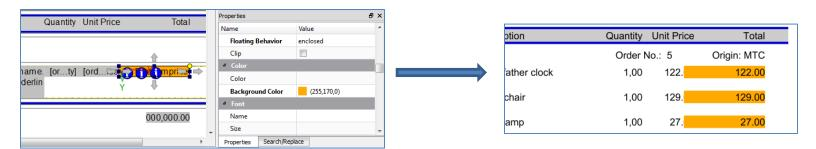
Multiple Lists | Backside Printing

Distributed Mode | Debugging | Deployment

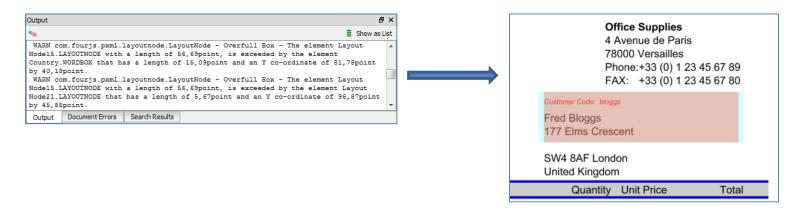


## **Debugging design**

Put a background color to check overlap



Set GREDEBUG to check overfull boxes





## **Debugging runtime**

## Set GREDEBUG

- Error and Warning messages in standard output

```
Output
                                                                                                                           Show as List
DEBUG PrettyPrinterStyleSheet: Writing to command "C:\fjs\gst\2.50.23-build141884\gre/bin/greportwriter"
greportwriter 2.50.18 build-141868
Genero Report Writer
Using Java 1.7.0 25 (Oracle Corporation)
Licensed Materials - Property of Four Js
(c) Copyright Four Js 1999, 2014. All Rights Reserved.
 Trademark of Four Js Development Tools Europe Ltd
 in the United States and elsewhere
Running report from database
 INFO com.fourjs.pxml.util.LStr - loading profile C:\fjs\gst\2.50.23-build141884\fgl/etc/fglprofile
 INFO com.fourjs.pxml.util.LStr - FGLDIR=C:\fjs\gst\2.50.23-build141884\fgl
 INFO com.fourjs.pxml.util.LStr - FGLPROFILE=C:\fjs\gst\2.50.23-build141884\gst\samples\Reports\..\DSConfig\fglprofile
 INFO com.fourjs.pxml.util.LStr - loading profile C:\fjs\qst\2.50.23-build141884\qst\samples\Reports\..\DSConfig\fglprofile
        Document Errors Search Results
```

Debug files generated on disk

```
PrettyPrinterStyleSheet tee="true" w
                                                                                        ScopeExtenderStyleSheet
PrettyPrinterStyleSheet
PrettyPrinterStyleSheet
PrettyPrinterStyleSheet
H1PxmlToPxmlStyleSheet
                                                                                                                                                                                                                                                                            PrettyPrinterStyleSheet
                                                                                                                                                                                                                                                                                                                                                                    PrettyPrinterStyleSheet tee="false" writeToHost="localhost" encoding="UTF-8" writeNa
                                                                                                                                                                                                                                                                                                                                                                     xx0:PMML author="FOUR Js Development Tools" creator="Genero Report Writer" keywords="Invoice :
                                                                                                                                                                                                                                                                                                                                                                        <xxx0:MINIPAGE length="max" name="FageRoot" width="max">
                                                                                                                                                                                      <xxx0:Skip/>
                                                                                                                                                                                       crtiivariable-walus manegerorderlins crtiivariable-walus nanegerorderlins crtiivariable-walus nanegerorderlins
                                                                                                    <rtli:variable-value
                                                                                                                                                                                                                                                                                                                                                                                                                       <xxx0:WORDBOX alignment="baseline" baselineType="leftleft" name="Fax</pre>
                                                                                                    <rtli:variable-value
                                                                                                    <rtli:variable-value
                                                                                                                                                                                              <mxx0:BeforeGroup/>
                                                                                                                                                                                                      <xxx0:Group>
<xxx0:OnEveryRow>
```



Multiple Lists | Sub-reports | Backside Printing Distributed Mode | Debugging | Deployment



## Compilation

- Java Java Source
- **STR** Genero Localized Strings
- SCH Genero DB Schema
- 4FD/PER Genero Form

## Report Design

- XSD Genero Report Data Definition
- **4RP** Genero Report

# Production / Deployment

- class Java Executable
- jar- Java Archive
- 4RP Genero Report
- 42S Genero Compiled Localized Strings



#### **Environment Variables**

- GREDIR
- FGLPROFILE
- PATH
- CLASSPATH
- GRE\_DEFAULT\_IMAGE\_URL





#### • Exercise 1

- Open the 'Sales' project
- Modify the 'Sales.java' source to send the same data twice
- Create a report design showing a list in the upper part and a summary Map Chart at the bottom

#### Exercise 2

- Open the 'Sales' project using the modified 'Sales.java' generating more data
- Modify your List report to display a "Terms & Conditions" page on the backside of each report page